

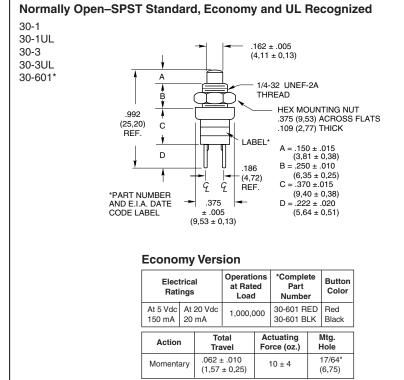
# SERIES 30 SPST, 1 and 5 Amp

## **FEATURES**

- Reliable
- Economical
- Large Selection
- UL Recognized
- CSA Certified
- Sealed Bushing and Pushbutton Option



## DIMENSIONS in inches (and millimeters)



### Standard

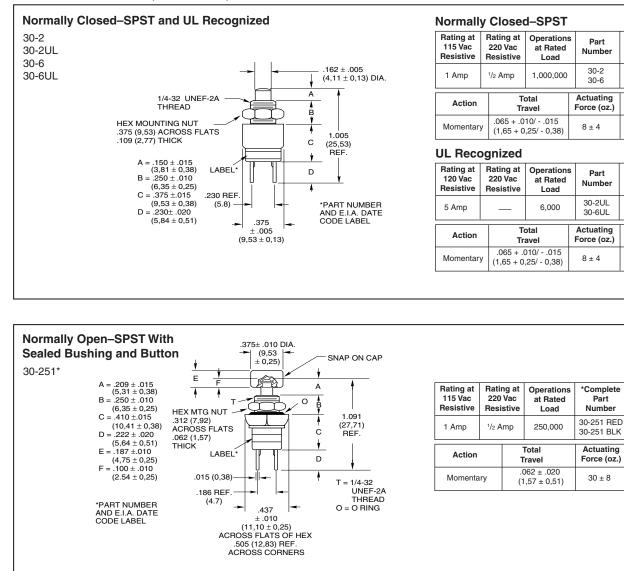
| Rating at<br>115 Vac<br>Resistive |         |   | Operation<br>at Rated<br>Load |  | Part<br>Number           | Button<br>Color  |
|-----------------------------------|---------|---|-------------------------------|--|--------------------------|------------------|
| 1 Amp                             | 0.5 Amp |   | 1,000,000                     |  | 30-1<br>30-3             | Red<br>Black     |
| Actio                             | n       | 1 |                               |  | Actuating<br>Force (oz.) | Mtg.<br>Hole     |
| Momen                             | tary    |   | 2 ± .010<br>67 ± 0,25)        |  | 10 ± 4                   | 17/64"<br>(6,75) |

## **UL Recognized**

| Rating at<br>120 Vac<br>Resistive | Rating at<br>220 Vac<br>Resistive |                 | Operation<br>at Rated<br>Load | Part<br>Number   | Button<br>Color  |
|-----------------------------------|-----------------------------------|-----------------|-------------------------------|------------------|------------------|
| 5 Amp                             |                                   |                 | 6,000                         | 30-1UL<br>30-3UL | Red<br>Black     |
| Action                            |                                   | Total<br>Travel | Actuating<br>Force (oz.)      | Mtg.<br>Hole     |                  |
| Momen                             | Momentary 1                       |                 | 2 ± .010<br>57 ± 0,25)        | 10 ± 4           | 17/64"<br>(6,75) |



### **DIMENSIONS** in inches (and millimeters)



Button

Color

Mtg.

Hole

17/64'

(6,75)

Button

Color

Black

Mtg.

Hole

17/64

(6,75)

Button

Color

Red

Black

Mtg.

Hole

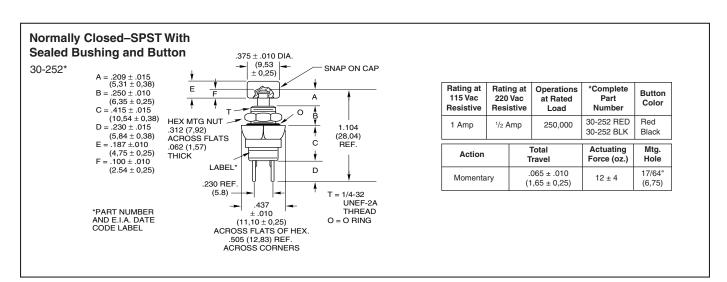
17/64"

(6,75)

Red

Black

Red





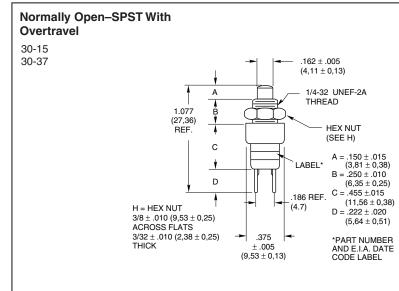
Grayhill

## **DIMENSIONS** in inches (and millimeters)

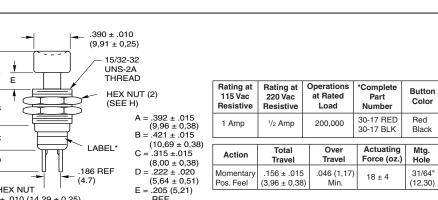
Normally Open-SPST With

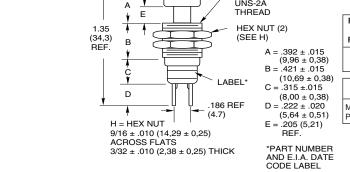
**Positive Feel** 

30-17\*

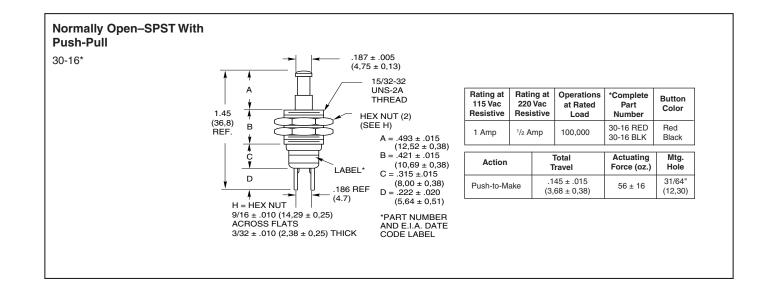


| Rating at<br>115 Vac<br>Resistive | Rating at<br>220 Vac<br>Resistive |                           | Operations<br>at Rated<br>Load | Part<br>Number           | Button<br>Color |
|-----------------------------------|-----------------------------------|---------------------------|--------------------------------|--------------------------|-----------------|
| 1 Amp                             | <sup>1</sup> /2 Amp               |                           | 500,000                        | 30-15<br>30-37           | Red<br>Black    |
| Action                            |                                   |                           | Total<br>Fravel                | Actuating<br>Force (oz.) | Mtg.<br>Hole    |
|                                   |                                   | .020/010<br>0,51/ - 0,25) | 8 ± 4                          | 17/64"<br>(6,75)         |                 |



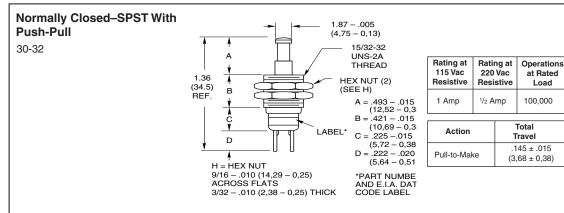


| Rating at<br>115 Vac<br>Resistive | Rating at<br>220 Vac<br>Resistive | Operations<br>at Rated<br>Load | *Complete<br>Part<br>Number | Button<br>Color   |
|-----------------------------------|-----------------------------------|--------------------------------|-----------------------------|-------------------|
| 1 Amp                             | <sup>1</sup> / <sub>2</sub> Amp   | 200,000                        | 30-17 RED<br>30-17 BLK      | Red<br>Black      |
| Action                            | Total<br>Travel                   | Over<br>Travel                 | Actuating<br>Force (oz.)    | Mtg.<br>Hole      |
| Momentary<br>Pos. Feel            | .156 ± .015<br>(3,96 ± 0,38       |                                | 18 ± 4                      | 31/64"<br>(12,30) |





## DIMENSIONS in inches (and millimeters)



# SPECIFICATIONS

#### Rating Criteria

For UL recognized switches, see individual switch chart. File number is E35289.

**Contact Resistance:** 25 milliohms maximum on a new switch

Voltage Breakdown: 1,000 Vac between mutually insulated parts

Insulation Resistance: 1,000 megohms minimum

**Operating Temperature:** -40° to +85°C **Mounting Torque:** 2 inch-pounds

#### **Switch Materials and Finishes**

ACCESSORIES

Mounting Nut and Cover Bushing: Brass, tin zinc

Base: Thermoset plastic

**Button:** Polyester for 30-16 and 30-32; Phenolic for 30-17, 30-1UL, 30-2, 30-2UL, 30-3UL, 30-6 and 30-6UL; Polycarbonate for all others.

**Shorting Bar:** Brass with gold over nickel plating for 30-601; brass with fine silver contact surface for all others.

Terminals: Brass with gold over nickel plating for 30-601; commercial brass with fine silver contact surface and silver-plated for all others.

Spring: Tinned music wire

Button Cap: Nylon for 30-17; Polyethylene for 30-251 and 30-252.

**Detent Balls:** Carbon steel, nickel-plated **Terminal Type:** Solder lug

**O-Ring Seal:** (30-251, 30-252) Nitrile per MIL-P-5516



#### **Decorative Mounting Nuts**

Part Number 30C1023-1 is made for switches with 1/4" (6,35) inch diameter bushings. It may be used with the following Series 30 switches: 30-1, 30-1 UL, 30-2, 30-2 UL, 30-3, 30-6, 30-15, 30-37, 30-251 BLK, 30-251 RED, 30-252 BLK, 30-252 RED, 30-601 BLK and 30-601 RED.

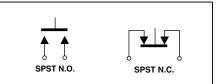
Part Number 07C1040-1 is made for switches with 15/32" (11,91) inch diameter bushings. It may be used with the following Series 30 switches: 30-16 BLK, 30-16 RED, 30-17 BLK, 30-17 RED, 30-32 BLK and 30-32 RED.

### Button Cap and Guard

The button cap is available in 3 colors: part number 30B1012-5 is red; part number 30B1012-8 is white; and part number 30B1012-9 is black. It may be fastened to the button with adhesive. It may be used with the following Series 30 switches: 30-1, 30-1UL, 30-2, 30-2UL, 30-3, 30-3UL, 30-15, 30-37, 30-601 BLK, and 30-601 RED.

The button guard, part number 10C1015-1 is made to be used with 15/32" (11,91) inch diameter switches to prevent unintentional actuation. It may be used with the following Series 30 switches: 30-16 BLK, 30-16 RED, 30-17 BLK, 30-17 RED, 30-32 BLK, and 30-32 RED

## CIRCUITRY



Part

Number

30-32 RED

30-32 BLK

Actuating

Force (oz.)

56 ± 16

Button

Color

Red

Black

Mtg.

Hole

31/64"

(12,30)

### **ORDERING INFORMATION**

| Part<br>Number | Description<br>and Button Color |
|----------------|---------------------------------|
| 30-1*          | N.O., Standard, Red             |
| 30-2*          | N.C., Standard, Black           |
| 30-3*          | N.O., Black                     |
| 30-6*          | N.C., Red                       |
| 30-15          | N.O., Overtravel, Red           |
| 30-16 BLK      | Push to Make, Black             |
| 30-16 RED      | Push to Make, Red               |
| 30-17 BLK      | N.O., Positive Feel, Black      |
| 30-17 RED      | N.O., Positive Feel, Red        |
| 30-32 BLK      | Pull to Make, Black             |
| 30-32 RED      | Pull to Make, Red               |
| 30-37 BLK      | N.O., Overtravel, Black         |
| 30-251 BLK     | N.O., Sealed, Black             |
| 30-251 RED     | N.O., Sealed, Red               |
| 30-252 BLK     | N.C., Sealed, Black             |
| 30-252 RED     | N.C., Sealed, Red               |
| 30-601 BLK     | N.O., Economy, Black            |
| 30-601 RED     | N.O., Economy, Red              |

| Accessory<br>Part Number | Description          |
|--------------------------|----------------------|
| 30B1012-5                | Accessory Cap, Red   |
| 30B1012-8                | Accessory Cap, White |
| 30B1012-9                | Accessory Cap, Black |
| 30C1023-1                | Accessory Nut        |
| 07C1040-1                | Accessory Nut        |
| 10C1015-1                | Button Guard         |

\*Add "UL" suffix to part number for UL recognized switches.