

### HiTemp ET Series Thermoelectric Cooler


The ET6-12-F1-4040-TA-RT-W6 high temperature Thermoelectric Cooler uses Laird's enhanced Thermoelectric Module construction preventing performance degrading copper diffusion, which is common in standard grade TEMs operating in high temperature environments exceeding 80 °C. It has a maximum Qc of 52.5 Watts when  $\Delta T=0$  and a maximum  $\Delta T$  of 77.9 °C at Qc = 0.

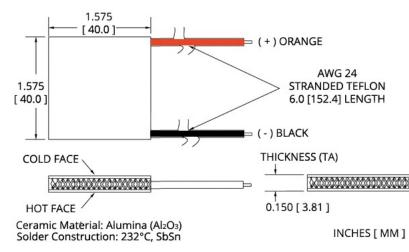
#### **Features**

- High-temperature operation
- Reliable solid-state
- No sound or vibrationEnvironmentally-friendly
- RoHS-compliant

#### **Applications**

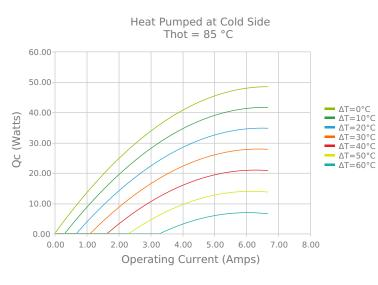
- Peltier Cooling for Refrigerated Centrifuges
- Peltier Cooling for Machine Vision
- Thermoelectric Cooling for CMOS Sensors
- Cooling Solutions for Autonomous Systems
- Peltier Cooling for Digital
- Light Processors

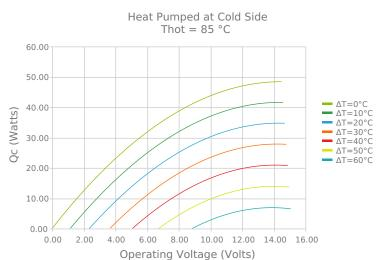


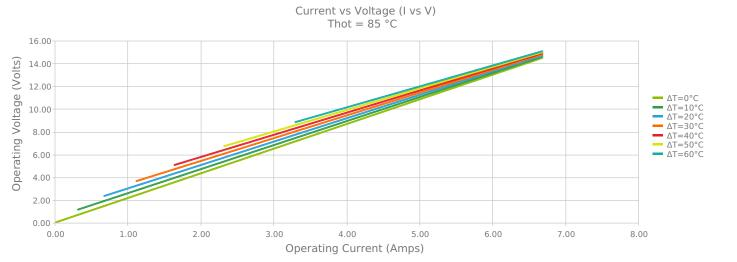


Note: Allow 0.020 in [0.5 mm] around perimeter of the thermoelectric cooler and lead wire attachment to accommodate sealant

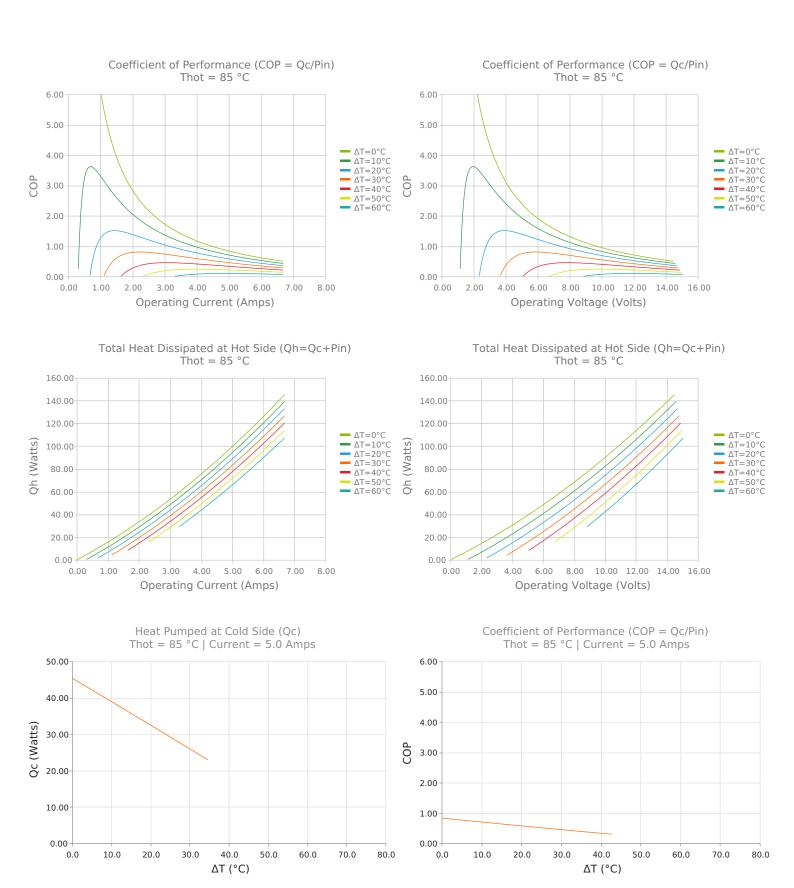
### **ELECTRICAL AND THERMAL PERFORMANCE**













# **SPECIFICATIONS\***

**Hot Side Temperature** 

 $Qcmax (\Delta T = 0)$ 

 $\Delta T max (Qc = 0)$ 

Imax (I @ \Darkstrum \

Vmax (V @ ΔTmax)

**Module Resistance** 

**Max Operating Temperature** 

Weight

50.0 °C	85.0 °C	110.0 °C	
52.5 Watts	57.5 Watts	60.1 Watts	
77.9°C	89.3°C	96.2°C	
5.8 Amps	5.7 Amps	5.6 Amps	
15.3 Volts	17.5 Volts	19.1 Volts	
2.43 Ohms	2.82 Ohms	3.09 Ohms	
150 °C			
22.0 gram(s)			

## **FINISHING OPTIONS**

Suffix	Thickness	Flatness / Parallelism	Hot Face	<b>Cold Face</b>	<b>Lead Length</b>
11	3.810 ±0.051 mm 0.150 ± 0.002 in	0.051 mm / 0.051 mm 0.002 in / 0.002 in	Lapped	Lapped	50.8 mm 2.00 in

## **SEALING OPTIONS**

Suffix	Sealant	Color	<b>Temp Range</b>	Description
RT	RTV	White	-60 to 204°C	Non-corrosive, silicone adhesive

# **NOTES**

- 1. Max operating temperature: 150°C
- 2. Do not exceed Imax or Vmax when operating module
- 3. Reference assembly guidelines for recommended installation

Any information furnished by Laird and its agents, whether in specifications, data sheets, product catalogues or otherwise, is believed to be (but is not warranted as being) accurate and reliable, is provided for information only and does not form part of any contract with Laird. All specifications are subject to change without notice. Laird assumes no responsibility and disclaims all liability for losses or damages resulting from use of or reliance on this information. All Laird products are sold subject to the Laird Terms and Conditions of sale (including Laird's limited warranty) in effect from time to time, a copy of which will be furnished upon request.

© Copyright 2020 Laird Thermal Systems GmbH. All Rights Reserved. Laird, Laird Technologies, Laird Thermal Systems, the Laird Logo, and other word marks and logos are trademarks or registered trademarks of Laird Limited or an affiliate company thereof. Other product or service names may be the property of third parties. Nothing herein provides a license under any Laird or any third party intellectual property rights.

Date: 04/24/2020

<sup>\*</sup> Specifications reflect thermoelectric coefficients updated March 2020