

- 1. DRAWING TO BE INTERPRETED IN ACCORDANCE WITH THE CURRENT **REVISION OF ASME Y14.5**
- 2. TSI TO BE INTERPRETED AS THEORETICAL SHARP INTERSECTION.
- 3. THIS PART IS TO BE MANUFACTURED IN ACCORDANCE WITH THE LATEST APPLICABLE REGULATIONS OF EC DIRECTIVES FOR THE RESTRICTION OF THE USE OF HAZARDOUS SUBSTANCES IN ELECTRICAL AND ELECTRONIC EQUIPMENT (ROHS), WASTE ELECTRICAL AND ELECTRONIC EQUIPMENT (WEEE) AND REGISTRATION, EVALUATION, AUTHORIZATION AND RESTRICTION OF CHEMICALS (REACH).
- 4. BUTTON ORIENTATION SHALL BE WITHIN $\pm 5^{\circ}$ OF THE
- BOSS FLAT.
- 5 CONTACT MADE IN OPPOSITE DIRECTION OF LEVER TRAVEL.

CHARACTERISTICS PER MIL-DTL-9419/2-001

ELECTRICAL:

CIRCUIT: SINGLE POLE, 4 THROW, CENTER OFF MOMENTARY CONTACT (SELF RETURN TO CENTER OFF) RATING: 1 AMP INDUCTIVE AT 28 VDC FOR 100,000 CYCLES OVERLOAD: 2 AMP INDUCTIVE AT 28 VDC FOR 100 CYCLES DWV: 1050 VRMS

MECHANICAL:

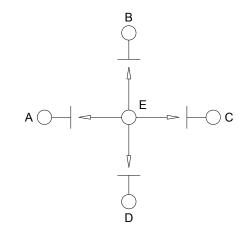
SWITCH ACTION SHALL BE SMOOTH, NO SNAP ACTION LEVER TRAVEL: 15° MAX. FROM CENTER OFF ACTUATING FORCE: 16± 6 OZS. LEVER PIVOT & STOP STRENGTH: SWITCH SHALL BE CAPABLE OF WITHSTANDING A FORCE OF 25 LBS APPLIED TO THE ACTUATING BUTTON. THE BUTTON SHALL ALSO WITHSTAND A 15 LB MINIMUM PULL FORCE.

PHYSICAL: (R)

BUTTON: BLACK THERMOPLASTIC HOUSING: BLACK THERMOPLASTIC ENCLOSURE DESIGN: MIL-PRF-8805, SYMBOL 2 - DUSTTIGHT, AND MEETS ENVIRONMENTAL TESTING OF MIL-DTL-9419 WEIGHT: (10 GRAMS)

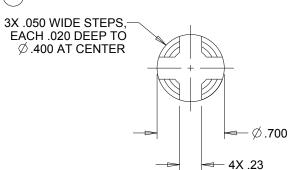
MARKING:(R) OTTO 21649

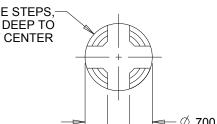
T4-0015 M9419/2-001 TERMINAL IDENT. DATE CODE (YYWW)



R SCHEMATIC

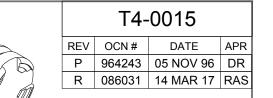






(R)

.187 .015 DEEP FLAT- \emptyset .070 HOLE TYP. Ø.600 .647 **ACTUATION 10°** MAX. TYP. .200 → .06 MIN. TYP. - .040 - .75 -(R)



R.047±.015 BOSS .115 X .030 THICK TYP. .118 X .015 THICK

COMMON TERM "E"

(R)

SCALE 1:1

(R)

UNLESS OTHERWISE SPECIFIED: DIMENSIONS ARE IN INCHES. **TOLERANCES:**

.XX $\pm .03$ XXX. $\pm.010$ ANGLES $\pm 2^{\circ}$ DO NOT SCALE

KEY CHARACTERISTICS

SR SPECIAL REQUIREMENT

CARPENTERSVILLE, ILLINOIS USA

THIS DOCUMENT IS THE CONFIDENTIAL PROPERTY OF OTTO ENGINEERING, INC... IT IS NOT TO BE USED IN ANY WAY DETRIMENTAL TO THE INTERESTS OF OTTO ENGINEERING. INC...

DESCRIPTION

T4, SWITCH, 4-WAY TOGGLE

FSCM NO DRAWING NO. DRWN. JFC | SIZE REV. CHKD. RAS В R T4-0015 21649 APPD. SPM THIRD ANGLE PROJECTION Sheet 1 OF 1